Remote Installation Training



The Just Add Power Remote Installation Training Program is designed to instruct you on the planning, setup, configuration, control, and troubleshooting of common parts of a Just Add Power system.

Training Program Includes:

Project Planning
System Configuration
Control System Integration
Integrated Endpoint Control

Mosaic Video Wall Standard Video Wall Tiling Transmitter Warp Transmitter

Installers located within the US

- · Be provided a series of training video
- Receive a Remote Training Kit for 60 days
- Follow along with the training videos to build the kit into a functional system
- Communicate one-on-one with a support technician about the training videos and any questions relating to the kit setup

Installers located outside the US

- Be provided a series of training videos
- Be provided a list of equipment needed for a more hands on experience (page 2)
- Follow along with the training videos to build a functional system
- Communicate one-on-one with a support technician and discuss any questions or complications about the training videos

Remote Installation Training



Kit Contents:

Just Add Power Devices

Receivers 2 x 508POE

1 x 509POE 1 x 518AVP

Transmitters 2 x 707POE

1 x 708POE 1 X 718AVP 1 X 737POE

1 X 759A - 1 x AC power cord

IRv2 Kit IRv2

3.5mm-3.5mm IR emitter USB power Y-cable

Other Devices & Cables

HDMI Cable 9 x HDMI cables

Debug Cable 1 x Debug cable

Network Cable 17 x Network cables

Router 1 x power adapter


2 x wireless antennas


RS232 Accessories 1 x DB9M-3.5mm RS232 cable

1 x DB9F-3.5mm RS232 cable 1 x 3.5mm-3.5mm RS232 cable

Switch 1 x AC power cord

1 x console cable (DB9-RJ45)

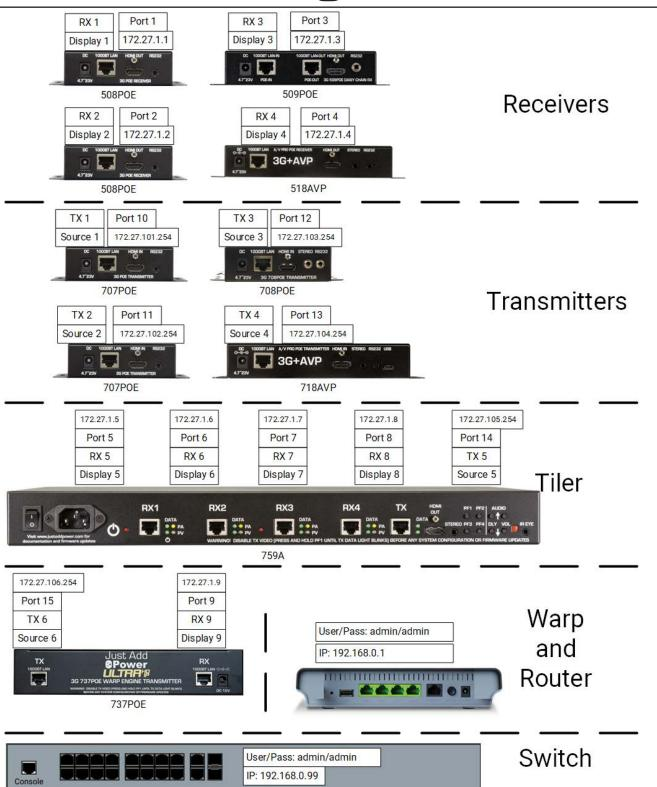






Remote Installation Training

Port Numbering:



AMP VLAN Connections

Receivers start in Port 1
Transmitters start after last Receiver port
Network connection in last port

Confluence tempor Resear

